

## **Orange County Homelessness Services Mapping Survey**

In partnership with the Commission to End Homelessness, the Office of Care Coordination conducted a survey in December 2020 to better understand the services and resources for those experiencing homelessness in Orange County.

The goal of services mapping is to ensure all homeless individuals and those working with them, understand and have access to a comprehensive set of services essential to reducing and preventing homelessness. The initiative is to assist in developing a collective understanding of the resources available through Orange County to meet the needs of those experiencing homelessness.

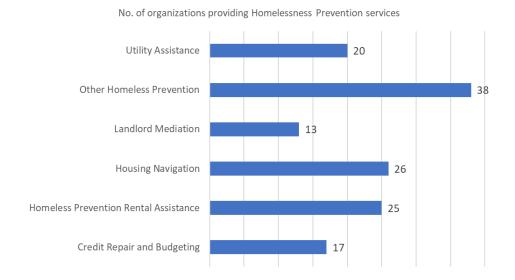
# **Methodology**

- The survey was designed to capture comprehensive service level information from each homeless service provider in Orange County. The survey is a snapshot of time and the methodology can be repeated to update the information in the future.
- The Commission to End Homelessness, Office of Care Coordination and Mind-OC designed the survey to establish provider and service-level information related to the following categories:
  - Primary contact and organizational details.
  - Services provided Including capacity, types of assistance, location, hours.
  - Eligibility criteria and target populations.
  - Funding duration and sources.
  - Referral and access criteria.
- The survey was distributed via email listservs targeting relevant stakeholder groups by members of the Commission to End Homelessness, the Office of Care Coordination and 2110C.
- Survey timeline:
  - December 15, 2020 Survey launched.
  - ➤ January 22, 2021 Survey closed and analysis of findings.
  - February 2021 Initial findings reported to the Commission to End Homelessness.
- The Office of Care Coordination served as the primary contact to support providers completing the survey and answer any questions.

# **Findings Summary**

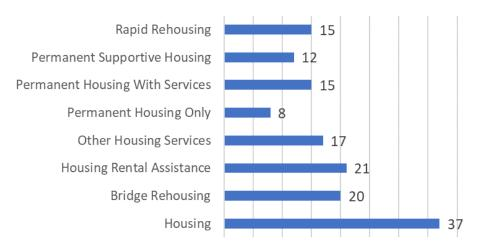
#### A total of 71 organizations responded to the survey, representing over 990 services.

■ 139 **homeless prevention** services (including housing navigation, utility assistance and landlord mediation) serving an estimated\* 300,000 Orange County residents each year.



 127 housing services (these included rental assistance, transitional housing and Permanent Supportive Housing) supporting an estimated 8,000 participants each year.

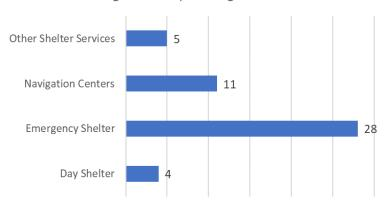




<sup>\*</sup> Participant numbers served may contain duplicates throughout.

48 shelter services serving over 10,500 participants each year.

No. of organizations providing Shelter services



- Many services also offered an additional support, such as case management, information and referral and basic need assistance including food, job training, legal services and healthcare.
- An estimated 47,000 interventions were delivered by responding service providers each year, including over 31,000 outreach interventions.

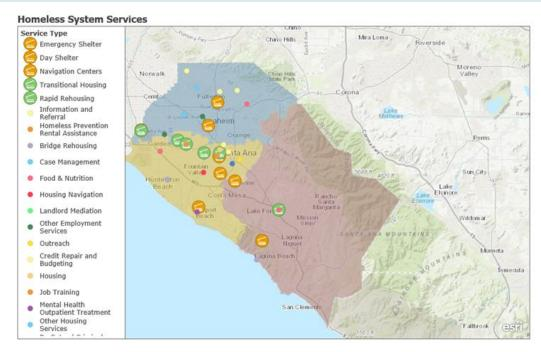
#### **Demographics and target populations**

- Homelessness is the largest eligibility criteria reported by service providers, as can be expected
- The following categories reported for eligibility criteria were:
  - o Adults (39%)
  - Low income (37%)
  - At risk of homelessness (36%)

#### **Service locations and access**

• 62% of services were delivered from multiple locations in the community and 38% of services operated from one building (eg, shelters).

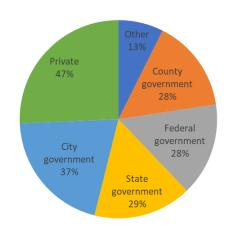
The single location services (representing 38% of services) are mapped by SPA:



- In terms of organizational operation, 21 (29%) organizations are open during weekends, with 65% of organizations operating a five-day working week.
- Only 5% of services were available outside of office hours on weekdays and 11% operated during weekends. 25% of responding services operated on a 24/7 basis.
- The majority of organizations work with a referral partner (75%) and 76% of services can accept self-referrals.
- Service providers reported languages spoken as:
  - 83% of organizations spoke Spanish
  - 40% of organizations spoke Vietnamese.
  - o 20% of organizations spoke Korean, Farsi, Mandarin-Chinese and Arabic

#### **Funding**

- Of the organizations reporting their funding sources, 47% came from private sources. City, State, Federal Government and County funding sources followed, the latter at 28%.
- 83% of services have funding that expires within the next three years and 55% are expiring this year.



### **Areas for Further Consideration**

#### Recommendations for follow up

- Follow-up on incomplete survey submissions to provide a more complete picture of services provided in Orange County
- Publish the survey findings publicly (OCC website, 2110C, etc.)
- Circulate the survey summary to responding organizations to provide findings and analysis of interest

## **Survey Respondents**

#### With thanks to all our survey respondents

2-1-1 Orange County Family Solutions Collaborative

American Family Housing Friendship Shelter

Be Well Goodwill of Orange County

Build Futures Grandma's House of Hope

California Department of Rehabilitation HCA/AOABH/Housing and Supportive Services

CalOptima Health Care Agency, BHS Outreach and Engagement

Casa Youth Shelter Homeless Intervention Services of OC (HIS-OC)

Chrysalis Hope Lutheran Church

City Net Horizon Pregnancy Clinic

City of Costa Mesa - Network for Homeless Human Options

Solutions Illumination Foundation

City of La Habra Employment and Training Division Interval House

City of Santa Ana Jamboree

Community Action Partnership of Orange County

La Habra Community Resource Care Center

Covenant House California Laura's House

Dayle McIntosh Center

Lutheran Social Services of Southern California

Elder Law and Disability Rights Center (LSSSC)

Fair Housing Foundation MCS- Orange County One Stop Center

Families Forward Mental Health Association of Orange County

Family Assistance Ministries Mercy House Living Centers

Family Promise of Orange County Midnight Mission

OC Gateway to Housing

OC One Stop

Orange County Asian Pacific Islander Community

Alliance

Orange County Housing Authority

Orange County Housing Finance Trust

Orange County Rescue Mission

Orange County United Way

**Orangewood Foundation** 

**PATH** 

Placentia Yorba Linda Unified School District

Precious Life Shelter, Inc.

Providence St. Jude Medical Center

Saddleback Valley Unified School District

Santa Ana WORK Center

School on Wheels

Serving People In Need, Inc.

**Share Our Selves** 

SHIP, Shelter for the Homeless, part of American

Family Housing

South County Outreach

St. Vincent de Paul (St. Pius V Catholic Church)

StandUp for Kids

The Salvation Army

Thomas House Family Shelter

Tustin Police Department

**Tustin Temporary Emergency Shelter** 

Vineyard Anaheim

Volunteers of America Orange County/Los Angeles

Waymakers Huntington Beach Youth Shelter

WISEPlace

Working Wardrobes

Yorba Linda Chamber of Commerce