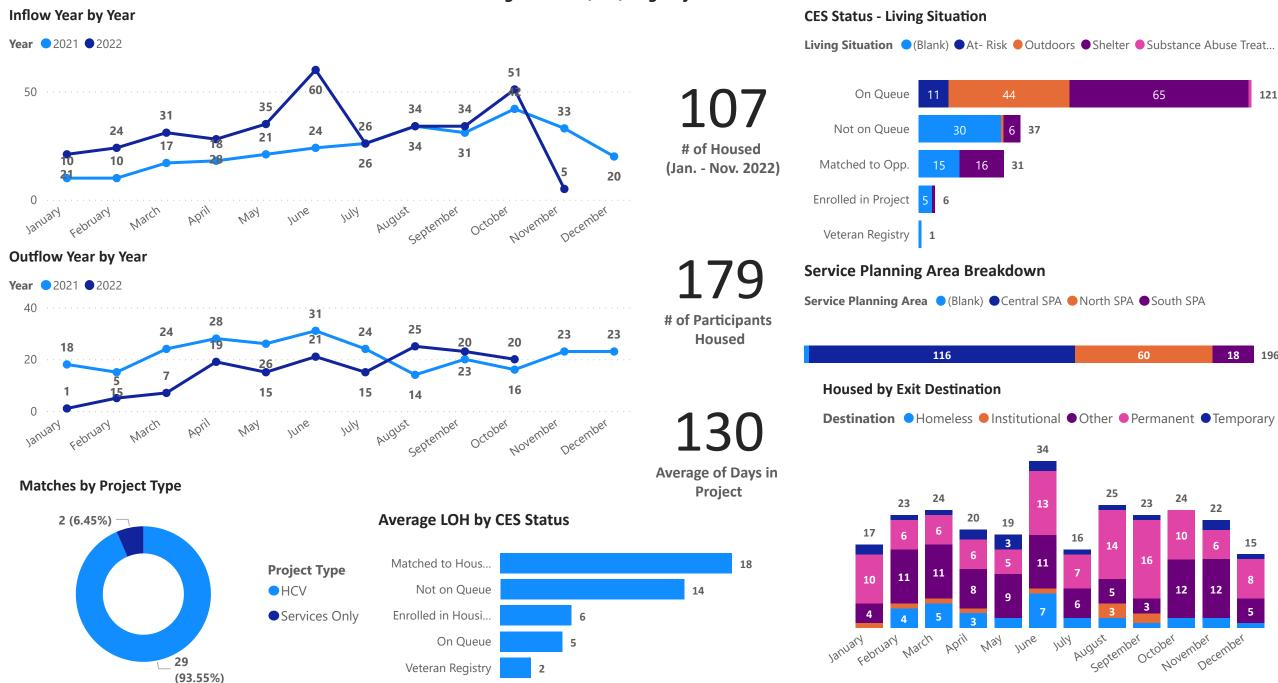
### **Transitional Aged Youth (TAY) Registry Overview: November 2022**



### **Transitional Aged Youth (TAY) Registry Overview: November 2022**





Collaborative Meeting | October 25, 2022







# AMIROWLAND

**CHIEF PROGRAM OFFICER** 

# GUEST SPEAKERS



JEVON WILKES, EXECUTIVE DIRECTOR
CALIFORNIA COALITION FOR YOUTH



KIM LEWIS, PARTNER LEWIS ADVOCACY

### NEEDS AND VOICES OF YOUTH EXPIERIENCING HOMELESSING IN CALIFORNIA

**CCY 2021 Homeless Youth Survey** 

**75%** 

of youth are 22-24 years old **74%** 

Cisgender Man

**72%** 

Black/African American

10% are multi-racial

50%

of youth's highest level of education is a high school diploma or equivalent 38%

of youth some college

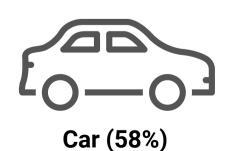
5%

are pregnant or parenting

32%

of youth had 3 or more different sleeping locations in the last week becuase they could not stay in their homne or did not have a home

**Top three locations Youth Slept in During the last week** 





**Tent (41%)** 



Outdoor (40%)

Youth represent 25 California counties. The most represented counties were Los Angeles (40%), Santa Clara (13%) and San Diego (9%)







### 40 YEAR ANNIVERSARY

The California Coalition for Youth is a forty-year-old grassroots non-profit organization located in Sacramento that, as a statewide coalition, takes positions on and advocates for public policies, programs, services, and investments that empower and improve the lives of all California's youth ages 12-24, with a strong focus on disconnected, runaway and homeless youth.



## **AGENDA**



**Impacts** 



**Available Opportunities** 



Join in on the mission

### CALIFORNIA'S IMPACT



A brief policy history of youth homelessness



2016

of El Dorado,

Fresno, Orange

and San

Bernardino

**Homeless Youth** and Exploitation **Program (HYEP)** to support new pilot projects in four new counties

**Expansion of HYEP** to allow for transitional housing in the original four counties - Los Angeles, San Diego, San Francisco, and Santa Clara. (YE)

2017

Call to Action \$10M \$79M \$20M overall \$99M overall\*

**HEAP** - at min \$25 million (5%) of \$500 million CESH - \$53 million to CoCs (no youth specific) **HYIP** - \$1 million for an innovation program

2018

SB 918 (Wiener) -**Homeless Youth Act**  2019


\$56M \$155M overall\*

HHAP - Round 1 at min \$50 million (8%) towards homeless youth YE program extended and \$6.67 million added Governor Newsom's 1st

year



HHAP - Round 2 at least \$22.8 million or 8% towards homeless youth



HHAP - Round 3 - at min. \$76 million (10%) towards HY OES HYEP Pilots & YE - \$50 million to continue the 2016 pilots and support expanded housing projects for Los Angeles, San Diego, San Francisco, Santa Clara and up to 8 other counties for the YE Homekey - at min. 8% (\$220M) of the \$2.75 billion for HY units



Funding has remained flat since 1990. The ongoing appropriation has been just over \$1 million annually.




Informational hearing on causes of youth homelessness and CCY's Call to Action released

### CALIFORNIA'S IMPACT



Present policy and investments to make youth homelessness one-time, brief, and rare.

### **PRESENT**



HHAP - Round 4 - at min. \$76 million(10%) towards HY

**Golden State Social** 

Opportunities

Program -

\$10 million for scholarships for HY

### **Nov. 8th General Election**

22-24 new Assembly Members 10-11 new Senators 7 Propositions

### **Leadership Changes**

New committee chairs Speaker & Pro Tem Term limits

### **State Fiscal Forecast**

LAO fiscal forecast November 2022



**CCY POLICY PLATFORM** 

## YOUTH SPEAKING DURING YOUTH EMPOWERMENT SUMMIT 2019





## Opportunities



Runaway & Youth
Homelessness
Prevention
Month



General Membership Meeting



Executive Advocacy Day



Youth Empowerment Summit 2023

### **California Coalition for Youth**

Over 40 years expertise impacting policies, investment, and people.





Health



**Partnership** 











**Funding** 

# Questions?



**JEVON WILKES** 

jevon@calyouth.org



**KIM LEWIS** 

kim@lewisadvocacy.com



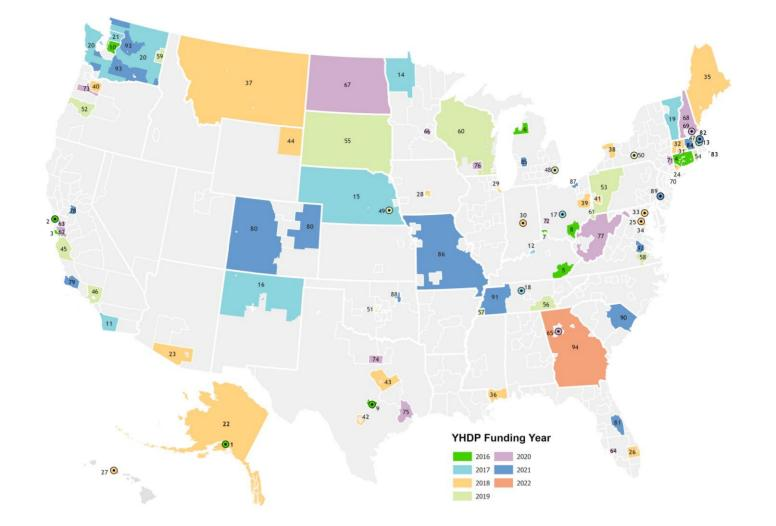
Youth Advocacy | Collaborative Meeting | October 25, 2022

Orangewood Foundation | 1575 E 17th Street, Santa Ana, CA | From 10:30 am to 12 pm









### 2016

### Anchorage CoC San Francisco CoC \$1.50 mil \$2.90 mil 3. Watsonville/Santa Cruz City & County CoC \$2.20 mil 4. Connecticut Balance of State CoC 5. Kentucky Balance of State CoC \$6.60 mil \$1.90 mil 6. Grand Traverse, Antrim, Leelanau Counties CoC \$1.30 mil 7. Cincinnati/Hamilton County CoC 8. Ohio Balance of State CoC \$3.80 mil \$2.20 mil 9. Austin/Travis County CoC \$5.20 mil 10. Seattle/King County CoC \$5.40 mil

### 2017

2017	
11. San Diego City and County CoC	\$7.94 mil
12. Louisville-Jefferson County CoC	\$3.45 mil
13. Boston CoC	\$4.92 mil
14. Northwest Minnesota CoC	\$1.41 mil
15. Nebraska Balance of State CoC	\$3,28 mil
16. New Mexico Balance of State CoC	\$3.37 mil
17. Columbus/Franklin County CoC	\$6.07 mil
18. Nashville-Davidson County CoC	\$3.54 mil
19. Vermont Balance of State CoC	\$2.0 mil
20. Washington Balance of State CoC	\$4.63 mil
21. Everett/Snohomish County CoC	\$2.39 mil

### 2018

22. Alaska Balance of State CoC	\$1.65 mil
23. Tucson/Pima County CoC	\$4.56 mil
24. Bridgeport, Stamford, Norwalk/Fairfield County CoC	\$3.01 mil
25. District of Columbia CoC	\$4.28 mil
26. West Palm Beach/Palm Beach County CoC	\$4.92 mil
27. Honolulu City and County CoC	\$3.8 mil
28. Des Moines/Polk County CoC	\$1.87 mil
29. Cook County CoC	\$6.08 mil
30. Indianapolis CoC	\$3.88 mil
31. Springfield/Hampden County CoC	\$2.43 mil
32. Pittsfield/Berkshire, Franklin, Hampshire Counties CoC	\$1.96 mil
33. Baltimore CoC	\$3.70 mil
34. Prince George's County CoC	\$3.48 mil
35. Maine Balance of State CoC	\$3.35 mil
36. Gulf Port/Gulf Coast Regional CoC	\$2.05 mil
37. Montana Statewide CoC	\$3.43 mil
38. Buffalo, Niagara Falls/Erie, Niagara Counties CoC	\$3.59 mil
39. Ohio Balance of State CoC	\$1.47 mil
40. Clackamas County CoC	\$1.78 mil
41. Pittsburgh, McKeesport, Penn Hills/Allegheny County CoC	\$3.49 mil
42. San Antonio/Bexar County CoC	\$6.88 mil
43. Waco/McLennan County CoC	\$2.23 mil
44. Wyoming Statewide CoC	\$1.08 mil

2019	
45. Salinas/Monterey, San Benito Counties CoC	\$5.57 mil
46. Los Angeles City & County CoC	\$15.0 mil
47. Massachusetts Balance of State CoC	\$5.9 mil
48. Detroit CoC	\$5.60 mil
49. Lincoln CoC	\$2.20 mil
50. Ithaca/Tompkins County CoC	\$2.0 mil
51. Oklahoma City CoC	\$2.97 mil
52. Eugene, Springfield/Lane County CoC	\$3.54 mil
53. Western Pennsylvania CoC	\$3.71 mil
54. Rhode Island Statewide CoC	\$3.50 mil
55. South Dakota Statewide CoC	\$2.98 mil
56. Chattanooga/Southeast Tennessee CoC	\$2.25 mil
57. Memphis/Shelby County CoC	\$3.73 mil
58. Virginia Balance of State CoC	\$1.6 mil
59. Spokane City & County CoC	\$2.7 mil
60. Wisconsin Balance of State CoC	\$7.52 mil
61. Wheeling, Weirton Area CoC	\$1.24 mil

### 2020

2020	
62. San Jose/Santa Clara City &	\$10.2 mil
63. Oakland, Berkeley/Alameda	\$6.57 mil
64. Charlotte County CoC	\$1.13 mil
65. Atlanta CoC	\$2.25 mil
66. Minneapolis/Hennepin County CoC	\$3.46 mil
67. North Dakota Statewide CoC	\$1.98 mil
68. New Hampshire Balance of State	\$2.21 mil
69. Manchester CoC	\$1.2 mil
70. New York City CoC	\$15.0 mil
71. Poughkeepsie/Dutchess County	\$1.37 mil
72. Dayton, Kettering/Montgomery	\$1.77 mil
73. Salem/Marion, Polk Counties CoC	\$3.69 mil
74. Fort Worth, Arlington/Tarrant	\$4.08 mil
75. Houston, Pasadena,	10,08 mil
76. Madison/Dane County CoC	\$2.45 mil
77. West Virginia Balance of State CoC	\$2.56 mil

2021	
78. Sacramento City & County CoC	\$6.51 mil
79. Santa Maria/Santa Barbara County CoC	\$5.17 mil
80. Colorado Balance of State CoC	\$2.98 mil
81. Orlando/Orange, Osceola, Seminole Counties CoC	\$8.38 mil
82. Lynn CoC	\$2.37 mil
83. Cape Cod Islands CoC	\$1.36 mil
84. Worcester City & County CoC	\$2.61 mil
85. Grand Rapids, Wyoming/Kent County CoC	\$2.48 mil
86. Missouri Balance of State CoC	\$6.86 mil
87. Cleveland/Cuyahoga County CoC	\$3.98 mil
88. Tulsa City & County CoC	\$5.38 mil
89. Philadelphia CoC	\$8.78 mil
90. Sumter City & County CoC	\$3.16 mil
91. Jackson/West Tennessee CoC	\$2.23 mil
92. Richmond/Henrico, Chesterfield, Hanover Counties CoC	\$4.48 mil
93. Washington Balance of State CoC	\$5.29 mil

### 2022

94. Georgia Balance of State\* \$11.7 mil